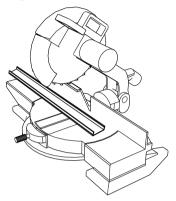


FLOPTIX[™]

INSTALLATION INSTRUCTIONS

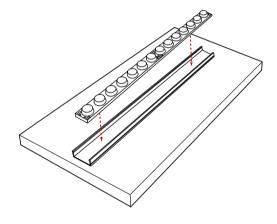
- 1 Measure length between power feed and end cap.
- 2 Cut channel to length measured in previous step.



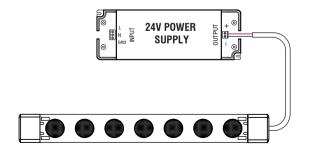
- 3 Screw channel to mounting surface.

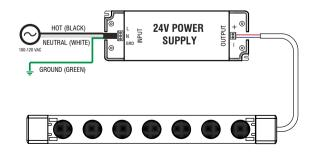
Connect Floptix to power supply.

4 Push LED strip into channel.



6 Connect power supply to power source.





Customer Service | 800-789-3810 | service@kelvix.com 091120DM