

I Description

The 25HE-24V is an indoor compact power supply. Its universal dimming allows use with Incandescent, MLV, and ELV dimmers. Instead of standard knock-out connections, this unit connects directly to power via the integral screw terminals.

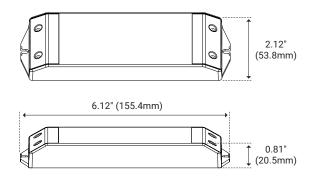
I Features

- Hardwire Power Supply With Forward & Reverse Phase Dimming
- Primary Side Dimmable ELV/MLV/INC
- Rated for Indoor Use
- ETL Listed
- · Class 2

I Specifications

Series	25HE-24V
Input Voltage	120V AC
Output Voltage	24V DC / Constant Voltage
Max Wattage	25W
Temp Range	-20°F(-28°C) - 158°F (70°C)
Dimensions	6.12" × 2.12" × 0.81"
Classification	Class 2

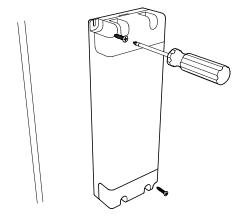
I Dimensions



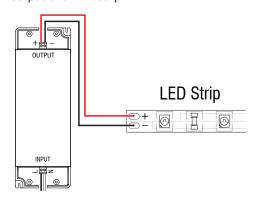


I Installation Instructions

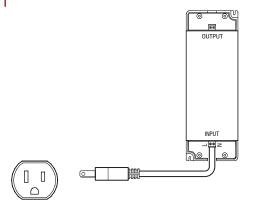
Secure power supply to mounting surface.



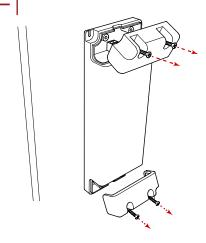
Observe polarity and connect power supply output and LED strip



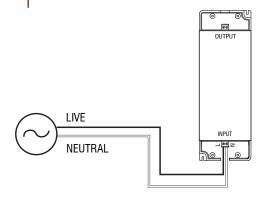
Optional: connect plug-in power feed to power supply in lieu of hardwire connection



? Remove wiring covers



Connect primary side wires to AC line voltage power source



6 Replace wiring covers

